Acoustic Guitar - Rhythm Essentials 2 Backing Tracks Chord progressions

Copyright © 2023 Lee Nichols All rights reserved. No portion of this book may be reproduced in any form without permission from the publisher.

Contents

About the Backing Tracks Chord Progression in C - 1-4-5 - 4/4 Chord Progression in D - 1-4-5 - 4/4 Chord Progression in E - 1-4-5 - 4/4 Chord Progression in G - 1-4-5 - 4/4 Chord Progression in A - 1-4-5 - 4/4 Chord Progression in A - 1-6-4-5 - 4/4 Chord Progression in G - 1-6-4-5 - 4/4 Chord Progression in E - 1-6-4-5 - 4/4 Chord Progression in D - 1-6-4-5 - 4/4 Chord Progression in C - 1-6-4-5 - 4/4 Chord Progression in C - 1-6-4-5 - 6/8 Chord Progression in D - 1-6-4-5 - 6/8 Chord Progression in E - 1-6-4-5 - 6/8 Chord Progression in G - 1-6-4-5 - 6/8 Chord Progression in A - 1-6-4-5 - 6/8

About the Backing Tracks

The backing tracks provided are an added bonus to the material in the book just to give you something to play along with. They don't directly relate to any of the book examples as they aren't really required - but if you want to play along and experiment over some backing tracks then they are provided in the audio downloads, should you want to.

They are broken up into three types, all with five key variations.

The first is a 4/4 chord progression in the key of C, D, E, G and A using the I-IV-V (1-4-5) chords.

The second is a 4/4 chord progression in the key of C, D, E, G and A using the I–vi-IV-V (1-6-4-5) chords.

The third is a 6/8 chord progression in the key of C, D, E, G and A using the I-vi-IV-V (1-6-4-5) chords.

The mp3 downloads are named as follows:

backing-track-145-c

This is the first type, 4/4 with the 1-4-5 chords. The letter at the end is the key.


backing-track-1645-c

This is the second type, 4/4 with the 1-6-4-5 chords. The letter at the end is the key.


backing-track-6-8-c

This is the third type, 6/8 with the 1-6-4-5 chords. The letter at the end is the key.


Chord Progression in C - 1-4-5 - 4/4




Chord Progression in D - 1-4-5 - 4/4




Chord Progression in E - 1-4-5 - 4/4




Chord Progression in G - 1-4-5 - 4/4




Chord Progression in A - 1-4-5 - 4/4




Chord Progression in C - 1-6-4-5 - 4/4




Chord Progression in D - 1-6-4-5 - 4/4




Chord Progression in E - 1-6-4-5 - 4/4




Chord Progression in G - 1-6-4-5 - 4/4




Chord Progression in A - 1-6-4-5 - 4/4




Chord Progression in C - 1-6-4-5 - 6/8




Chord Progression in D - 1-6-4-5 - 6/8



Chord Progression in E - 1-6-4-5 - 6/8



Chord Progression in G - 1-6-4-5 - 6/8



Chord Progression in A - 1-6-4-5 - 6/8

